



Search: Lowe Rental USA

info@loweusa.com

# Equipment Rental Catalog



# We Are Lowe.

Lowe is a global, innovative, ambitious and award winning refrigeration and catering equipment company. Established in 1977, Lowe has grown to be the largest globally recognized equipment company for the retail, exhibitions and events markets.

Lowe innovates in every aspect of its business.

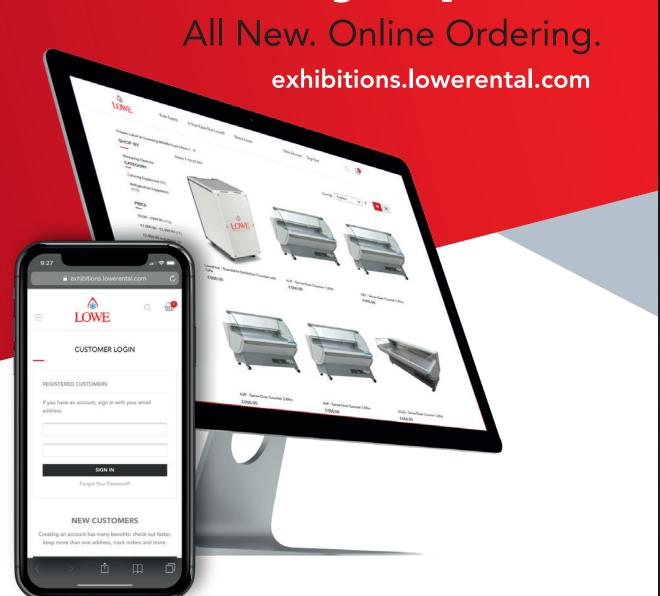
Developing first to market solutions for refrigeration, such as customizable long-term rental, in a cost conscious and environmentally sensitive retail environment ensures Lowe remains a global pioneer.

# Contents

01	LoweHub		05	Frozen	
	Brandable Exhibition Counter	5		G Series Frozen	33
)2	Refrigerated			K1T/K4TF	34
	B Series	6		K4T	35
	B-LG	7		E1/E2	36
	B Corner	8		E3	37
	Jinny	9		E4	38
	P360	10		D1C	39
	C Series	11		F2	40
	Genova	12		Kubo F	41
	Sara	13		B2F	42
	Euro Madeira	14		DC8	43
	Mandy	15		G12	44
	G Series	16		200GBT	45
	G5	17		H2	46
	Kubo R	18		H4IB	47
	Prep	19		Penguin	48
	F2 Chiller	20		Cooking and Catering Equipment	
	Oasis	21	06	B1 Hot	49
	Memphis	22		Isola Hot	50
	Isola	23		MCT	51
	K2T/K2TF	24		CO25	52
	K3T	25		200 Hot	53
	G223	26		MW	54
	H1	27		DW	55
	Starlet	28		DDR	56
	I1/I3	29		Top 2	57
)3	Bakery			MS12	58
	Victoria	30		200 Dry	59
	L Harmony	31		MSU	60
)4	Wine Display			HWS	61
	Bodega	32		Cold Rooms	
				Ready built cold rooms	62
			07	Modular walk-in	
				cold and freezer rooms	63



# The Easy Option





## Secure **Payment**

Instant online checkout.



## **Browse** Online

Select & purchase your equipment.



## User Friendly

Pay with your mobile, tablet, or desktop.



## **Re-Order** Ready

View and repeat your saved previous orders.

# Introducing LoweHub™



An all in one welcome desk, offering increased security, chilled refreshments for hospitality, multiple charging ports and an interchangeable branding site.







Feature	Name	Specifications	Features
	Branding site	(HxW) 33.22 x 17.87 in	A poster site that is interchangable, using magents to fix the poster firmly to the LoweHub and a plastic sheet to protect the artwork. **Printing not provided**
	x4 Charging ports	x2 13amp plugs & x2 USB sockets	Universal charging ports, suitable to charge 4 devices at once and located out of sight behind roller door for enhanced security.
	Fridge	19.68"x15.82"x16.77" in 20 amps 120 volts 2000 watts	Compact storage refrigerator with sleek design.
	Safe	7.87 x 16.92 x 14.56 in	ElSafe Elite Electronic Safe. Accommodates up to 15" laptop
	Ambient space	4.33 x 10.82 x 14.17 in	Area to store laptops and mobile devices while charging. Also perfect for keeping stationary and other items tidy and out of sight.



## **B** Series

## Euro Deli Curved Glass Display





#### At a Glance

Model	B1	B2	В3
Dimensions WxDxH (inches)	52% x 43 x 52 ½	77 x 43 x 52 ½	101% x 43 x 52 ½
Width without end walls (inches)	47	70 ¼	94
Display area (square feet)	11	16 ½	22
Storage capacity (cubic feet)	5 ½	8 1/4	10 ¾
Storage area width (inches)	47	70 ¼	94
Storage area depth (inches)	20	20	20
Storage area height (inches)	10	10	10
Condensing unit size (HP)	1/3	1/3	1/2
Refrigerant	R404	R404	R404
Power Supply v/Hz/Ph	120/60/1	120/60/1	120/60/1
Amps	20	20	20
Watts	2000	2000	2000
Deck fans	1	2	3
Temp Range	3442°F or +1+6°C	3442°F or +1+6°C	3442°F or +1+6°C

Plug - each unit requires a single dedicated power supply; 24 hour power if keeping product in unit overnight

#### Features

- Automatic defrost
- Heater pan evaporation (no plumbing required)
- Built in preparation counter
- Castors supplied with case
- Easy to clean surfaces
- Forced air cooling
- Fully self contained unit
- Illuminated stainless steel display deck

- Rear access to display deck for server
- Refrigerated under-storage (accessed through rear doors with magnetic gaskets)
- Simple plug in operation
- Top hinged glass with hydraulic arm support for curved glass unit
- ABS foamed end walls
- Ice insert for fish display available upon request
- \* Display shelf available upon request (NOT refrigerated)

## B - LG

## Deli Self-Service Display





#### At a Glance

Model	B1 LG	B2 LG	B3 LG
Dimensions WxDxH (inches)	52% x 43 x 38 ¼	77 x 43 x 38 ½	101% x 43 x 38 ¼
Width without end walls (inches)	47	70 ¼	94
Display area (square feet)	11	16 ½	22
Storage capacity (cubic feet)	5 ½	8 1/4	10 ¾
Storage area width (inches)	47	70 ¼	94
Storage area depth (inches)	20	20	20
Storage area height (inches)	10	10	10
Condensing unit size (HP)	1/3	1/3	1/2
Refrigerant	R404	R404	R404
Power supply v/Hz/Ph	120/60/1	120/60/1	120/60/1
Amps	20	20	20
Watts	2000	2000	2000
Deck fans	1	2	3
Temp Range	3442°F or +1+6°C	3442°F or +1+6°C	3442°F or +1+6°C

Plug - each unit requires a single dedicated power supply; 24 hour power if keeping product in unit overnight

#### Features

- Automatic defrost
- Heater pan evaporation (no plumbing required)
- Built in preparation counter
- Castors supplied with caseEasy to clean surfaces
- Forced air cooling
- Fully self contained unit

- Rear access to display deck for server
- Refrigerated under-storage (accessed through rear doors with magnetic gaskets)
- Simple plug in operation
- Ice insert for fish display available upon request
- ABS foamed end walls

## **B** Corner

90° Corner





#### At a Glance

Model	B Corner
Dimensions WxDxH (inches)	52 ½ x 52 ½ x 50 ½
Width without end walls (inches)	50
Display area (square feet)	11 ½
Condensing unit size (HP)	1/2
Refrigerant	R404
Power supply v/Hz/Ph	120/60/1
Amps	20
Watts	2000
Deck fans	2
Temp Range	3442°F or +1+6°C

Plug - each unit requires a single dedicated power supply; 24 hour power if keeping product in unit overnight

#### Features

- Automatic defrost
- Heater pan evaporation (no plumbing required)
- Built in preparation counter
- Castors supplied with case
- Easy to clean surfaces
- Forced air cooling
- Fully self contained 90° corner
- Ice insert for fish display available upon request
- Illuminated stainless steel display deck
- Rear access to display deck for server
- Simple plug in operation
- Top hinged glass with hydraulic arm support for curved glass unit

# Jinny

Glass front serve-over display





J-104 & J-150 Also Available In Black



#### At a Glance

Model	J104	J150	J250
Dimensions WxDxH (inches)	41 x 36½ x 50½	59 x 36½ x 50½	99 x 36½ x 50½
Display area (inches)	38 w x 26 ½ d	55 ½ w x 26 ½ d	95 ½ w x 26 ½ d
Display area (square feet)	7	10 1/4	17½
Condensing unit size (HP)	1/3	3/8	1/2
Refrigerant	R404	R404	R404
Power supply v/Hz/Ph	120/60/1	120/60/1	120/60/1
Amps	20	20	20
Watts	2000	2000	2000
Temp Range	3442°F or +1+6°C	3442°F or +1+6°C	3442°F or +1+6°C

Plug - each unit requires a single dedicated power supply; 24 hour power if keeping product in unit overnight

#### **Features**

- Bottom hinged glass
- Easy access for loading, setting of display and cleaning
- Simple disassembly for cleaning
- Castors supplied with case
- Euro style front and side glass
- Ice insert for fish display available upon request
- Illuminated stainless steel, display deck
- Rear access to the display for the server

- Under counter refrigerated storage
- Fully self contained unit
- Simple plug in operation
- Granite preparation counter built in
- Easy to clean surfaces and attractive lines
- ABS foamed end walls
- Magnetic door gasket for perfect seal
- Forced air cooling

## P360°

## Grab & Go Island Display Refrigerator



#### At a Glance

Model	P360°
Dimensions WxDxH (inches)	55 ½ x 47 x 35
Display area (square feet)	12 ¼
Condensing unit size (HP)	1/3
Refrigerant	R404
Power supply v/Hz/Ph	120/60/1
Amps	20
Watts	2000
Deck fans	2
Temp Range	3650°F or +2+6°C
Watts Deck fans	2000

Plug - each unit requires a single dedicated power supply; 24 hour power if keeping product in unit overnight

#### Features

- 360° product visibility
- Forced air system
- Castors supplied with case
- Stainless steel deck
- Protective bumpers
- European appearance
- Digital thermostat
- Suitable for all refrigerated products
- Gray bottom panels
- Simple plug in operation
- Ice insert for fish display available upon request

## C Series

Euro Dairy/ Deli Merchandiser



#### At a Glance

Model	C1	C2	C3
Dimensions WxDxH (inches)	39 ¾ x 34 x 84	52¼ x 34 x 84	77 x 34 x 84
Width without end walls (inches)	36 ¾	49 ½	73 ½
Number of shelves	4	4	4
Shelf width x depth (inches)	36 ¾ w x 17 ½ d	49 ½ w x 17 ½ d	73 ½ w x 17 ½ d
Display area (inches)	36 ¾ w x 24 d	49 ½ w x 24 d	73 ½ w x 24 d
Display area (sq.ft.)	18 ¼	24	36 1/4
Condensing unit size (HP)	3/4	3/4	11/8
Refrigerant	R404	R404	R404
Power supply v/Hz/Ph (unit)	120/60/1	120/60/1	120/60/1
Amps (unit)	20	20	20
Watts (unit)	2000	2000	2000
Deck fans	1	2	3
Temp Range	3542°F or +2+6°C	3542°F or +2+6°C	3542°F or +2+6°C

Plug - each unit requires a single dedicated power supply; 24 hour power if keeping product in unit overnight

#### Features

- Open front-self service grab and go
- Easy access for loading and cleaning
- Excellent vision through attractively styled side glassWhite Interior
- Four fully adjustable shelves
- Shelves can be angled
- Extra shelves available upon request
- Peg bars and pegs available upon request
- Energy saving self contained night blind

- Efficient, quiet system
- Castors supplied with case

- Fully self contained unit
  Simple plug in operation with simple controls
  No drain required (hot gas evaporation of defrost water)

11

- Impact resistant finish
- Pricing rails on each shelf
- Shelf product stoppers available upon request

770 461 9001 770 461 9001 info@loweusa.com info@loweusa.com

## Genova

Open Front Merchandiser



#### At a Glance

Model	Genova 1	Genova 2
Dimensions WxDxH (inches)	40½ x 35½ x 86	52¾ x 35½ x 86
Width without end walls (inches)	37	491/4
Number of shelves	5	5
Shelf width and depth (inches)	36 ½ w x 17 ¾ d	49 w x 17 ¾ d
Display area (inches)	36 ½ w x 21 ¾ d	49 w x 21 ¾ d
Display area (sq.ft.)	27 ½	37
Condensing unit size (HP)	1	1
Refrigerant	R404	R404
Power supply v/Hz/Ph (unit)	120/60/1	120/60/1
Amps (unit)	20	20
Watts (unit)	2000	2000
Deck fans	1	2
Temp Range	3542°F or +2+6°C	3542°F or +2+6°C

Plug - each unit requires a single dedicated power supply; 24 hour power if keeping product in unit overnight

#### Features

- Open front self service grab and go
- Easy access for loading and cleaning
- White Interior
- Five fully adjustable shelves
- Additional shelves available upon request
- Peg bars and pegs available upon request
- Shelves can be angled
- Energy saving self contained night blind
- Efficient, quiet system

- Castors supplied with case
- Fully self contained unit
- Simple plug in operation with simple controls
- No drain required (hot gas evaporation of defrost water)
- Impact resistant finish
- Pricing rails on each shelf
- Glass or solid end walls
- Shelf product stoppers available upon request

## Sara

Open Front Merchandiser



#### At a Glance

Model	Sara
Dimensions WxDxH (inches)	52 ½ x 27 x 69
Width without end walls (inches)	49
Display area (square feet)	16. 88
Top shelf (inches)	49 w x 7 d
Middle shelf (inches)	49 w x 10 d
Bottom shelf (inches)	49 w x 14 d
Bottom Deck (inches)	49 w x 18 ¾ d
Condensing unit size (HP)	3/4
Refrigerant	R404
Power supply v/Hz/Ph	120/60/1
Amps	20
Watts	2000
Deck Fans	2
Temp Range	3542°F or +2+6°C

Plug - each unit requires a single dedicated power supply; 24 hour power if keeping product in unit overnight

#### Features

- Open Front self service grab and go
- Easy access for loading and cleaning
- White interior
- 3 Fully adjustable shelves
- Additional shelves available upon request
- Peg bars and pegs available upon request
- Castors supplied with case
- Energy saving self contained night blind

- Efficient, quiet system
- No drain required (hot gas evaporation of defrost water)

13

- Pricing rails on each shelf
- Forced air cooling
- Shelf product stoppers available upon request

## Euro Madeira

Open Front Merchandiser



#### At a Glance

Model	Euro Madeira
Dimensions WxDxH (inches)	51 x 33 <sup>1</sup> / <sub>4</sub> x 71 <sup>1</sup> / <sub>4</sub>
Width without end walls (inches)	49 ½
Top shelf (inches)	49 ½ w x 12 d
Middle shelf (inches)	49 ½ w x 15 ¾ d
Bottom shelf (inches)	49 ½ w x 19 ¾ d
Bottom Deck (inches)	49 ½ w x 24 ½ d
Condensing unit size (HP)	3/4
Display area (square feet)	24 ¾
Refrigerant	R404
Power supply v/Hz/Ph	120/60/1
Amps	20
Watts	2000
Deck Fans	1
Temp Range	3542°F or -1+5°C or -1+7°C

Plug - each unit requires a single dedicated power supply; 24 hour power if keeping product in unit overnight

#### **Features**

- Open Front self service grab and go
- Easy access for loading and cleaning
- 3 Fully adjustable shelves
- Additional shelves available upon request
- Peg bars and pegs available upon request
- Castors supplied with case
- Energy saving self contained night blind
- Efficient, quiet system
- No drain required (hot gas evaporation of defrost water)
- Pricing rails on each shelf
- Forced air cooling
- Shelf product stoppers available upon request

# Mandy

Open Front Merchandiser



#### At a Glance

Model	Mandy 100
Dimensions WxDxH (inches)	39 ½ x 29 ¾ x 52
Width without end walls (inches)	36 ½
Top shelf	34 ¾ w x 8 ¼ d
Middle shelf (inches)	34 ¾ w x 10 d
Bottom shelf (inches)	34 ¾ w x 12 d
Bottom Deck (inches)	35 ¼ w x 22 d
Display area (square feet)	13
Condensing unit size (HP)	3/4
Refrigerant	R404
Power supply v/Hz/Ph	120/60/1
Amps	20
Watts	2000
Deck fans	1
Temp Range	3542°F or +2+6°C

Plug - each unit requires a single dedicated power supply; 24 hour power if keeping product in unit overnight

#### Features

- Automatic defrost
- Castors supplied with case
- Easy to clean surfaces
- Fits through single door
- Forced air coolingFully self contained unit
- Heater pan evaporation (no plumbing required)

- Illuminated top shelf
- Simple plug in operation
- Stainless steel shelves and display deck
- 3 shelves as standard
- Energy saving self contained night blind

15

• Available in black and white

17

# G Series Refrigeration

Chillers





#### At a Glance

Model	G4C	G6C
Dimensions WxDxH (inches)	26 ¾ x 33 ¾ x 81 ½	54 x 33 ¾ x 81 ½
Canopy dims (inches)	24 x 6	51 x 6
Shelf width x depth (inches)	21 ½ x 24 ¼	21 ½ x 24 ¼
Number of shelves	4	8
Condensing unit size (HP)	1/3	1/2
Refrigerant	R290	R290
Powers supply v/Hz/Ph	120/60/1	120/60/1
Volume Cubic Feet	23.67 Cu. Ft.	48 Cu. Ft.
Watts	2000	2000
Amps	20	20
Temp range	3341°F or +1+5°C	3341°F or +1+5°C

Plug - each unit requires a single dedicated power supply; 24 hour power if keeping product in unit overnight

#### Features

- For all chilled food products
- Fully self contained bottom mounted condensing unit
- Efficient, quiet system
- Fan assisted
- Automatic evaporator of defrost water
- Ozone friendly

- White interior and black exterior
- Full length internal vertical lights
- Sturdy handle
- Magnetic door gaskets
- Easy access for loading and cleaning
- Easy clean surfaces
- Illuminated canopy for graphics
- Fully adjustable shelves
- Four shelves per door
- Castors supplied with case
- Minimum maintenance
- Low energy consumption
- Double pane glass door(s)
- Self closing door(s)

## G5

Upright Glass Door Refrigerator



#### At a Glance

Model	G5
Dimensions WxDxH (inches)	36 x 24 x 54
Capacity	15 cu ft
Condensing unit size (HP)	1/3
Refrigerant	R404
Power supply v/Hz/Ph	20/60/1
Amps	20
Watts	2000
Deck Fans	1
Temp Range	33°41°F or +3°+6°C

Plug - each unit requires a single dedicated power supply; 24 hour power if keeping product in unit overnight

#### **Features**

- Bottom mount refrigeration system
- 2 Sliding glass doors (front & Back)
- Pass through configuration
- 3 shelves standard
- Fan assisted

- Efficient, quiet system
- Fully adjustable shelves
- Double pane glass doors
- Easy access for loading & cleaning
- White interior

## Kubo 500R

Display Refrigerator



#### At a Glance

Model	500R
Dimensions WxDxH (inches)	60 x 28 x 54
Number of shelves	8
Shelf dimensions (inches)	23 ½ w x 15 ¾ d
Condensing unit size (HP)	11/8
Refrigerant	R404
Power supply v/Hz/Ph	120/60/1
Amps	20
Watts	2000
Deck fans	Yes
Temp range	3650°F or +2+10°C

Plug - each unit requires a single dedicated power supply; 24 hour power if keeping product in unit overnight.

#### Features

- Adjustable wire shelves
- Hinged doors
- Vertical lights
- Castors supplied with case
- 360° visibility

- Easy to clean
- Automatic defrost
- No drain required
- Stainless steel front

## Prep

Refrigerated Prep Counter



#### At a Glance

Model	Prep 1	Prep 2
Dimensions WxDxH (inches)	44 ½ x 32 ½ x 41 ½	67 ½ x 35 ½ x 41 ½
Storage area (inches)	25 ¼ w x 27 d x 24h	48 w x 27 d x 24 h
Shelf (inches)	24 w x 26 d	23 w x 26 d (x2)
Cutting board dimensions (inches)	44 w x 16 ½ d	67 ½ w x 19 ½ d
Condensing unit size (HP)	1/6	1/2
Refrigerant	R134	R134
Power supply v/Hz/Ph	120/60/1	120/60/1
Amps	20	20
Watts	2000	2000
Fan assisted	Yes	Yes
Temperature Range	33.841°F	33.841°F

Plug - each unit requires a single dedicated power supply; 24 hour power if keeping product in unit overnight.

#### Features

- Stainless steel finish
- Low energy consumption
- Two storage levels
- Adjustable shelves
- Six poly-carbonate inserts included
- Corrosion resistant white interior finish
- Automatic defrost cycle
- Extra deep removable cutting board

19

- Lockable castors
- Fully mobile

## F2 Chiller



#### At a Glance

Model	F2 Chiller
Dimensions WxDxH (inches)	64 x 27 ½ x 37
Inside Height (inches)	27
Inside Width (inches)	60
Inside Depth (inches)	20
Storage capacity (cubic feet)	18 ¾
Condensing unit size (HP)	1/3
Refrigerant	R134
Power supply v/Hz/Ph	120/60/1
Amps	20
Watts	2000
Temp Range	3442°F or +1+6°C

Plug - each unit requires a single dedicated power supply; 24 hour power if keeping product in unit overnight

#### **Features**

- Modern, state-of-the-art styling
- Wear resistant black vinyl coated steel exterior with all stainless steel countertopand slide lids for lifetime durability
- Heavy duty, long lasting galvanized steel interior
- Front, rear and side venting louvers allow greater condenser air flow for tight fit installations
- Easily accessible and serviceable slide out condensing unit
- Automatic, energy saving, non-electric condensate disposal system with easily accessible, front mounted cleanout drainage hose and drain pan
- High density, non-CFC polyurethane foamed-in-place insulation

## **Oasis**

Sealed Deck, Suitable for Ice



#### At a Glance

Model	Oasis 1	Oasis 2
Dimensions WxDxH (inches)	43 x 43 x 52 closed / 68 raised	55 x 55 x 52 closed / 68 raised
Display area (square feet)	10 1/4	17 ½
Condensing unit size (HP)	1/3	1/3
Refrigerant	R134	R134
Power supply v/Hz/Ph	120/60/1	120/60/1
Amps	20	20
Watts	2000	2000
Deck fans	2	2
Temp Range	3442°F or +1+6°C	3442°F or +1+6°C

Plug - each unit requires a single dedicated power supply; 24 hour power if keeping product in unit overnight

#### **Features**

- Wooden finish
- Acrylic dome for 360° viewing
- Stainless steel display deck-sealed
- Suitable for ice
- Drain fitted
- Lid is raised electronically
- Self service with lid up
- Display with lid down
- Multipurpose display case

- Smooth finish and appearance
- Fully mobile
- Economical system
- Static evaporation system
- Very rapid pull down time
- Strong construction
- Efficient, quiet system
- Easy to clean surfaces and smooth lines

- Illuminated display
- Fully self contained
- Ozone friendly refrigerant
- Simple plug in operation with simple controls
- Thermostat control
- Operator friendly
- Castors supplied with case

21

Spot display

# Memphis

## Open Front Merchandiser



#### At a Glance

Model	Memphis 90	Memphis 120
Dimensions WxDxH (inches)	35 ½ x 32 ¾ x 56 ½	47 ½ x 32 ¾ x 56 ½
Display deck (inches)	32 w x 22 d	44 w x 22 d
Display deck (square feet)	5	6 3/4
Condensing unit size (HP)	1/4	1/4
Refrigerant	R404	R404
Power supply v/Hz/Ph	20/60/1	120/60/1
Amps	20	20
Watts	2000	2000
Deck Fans	1	2
Temp Range	3742°F or +3+6°C	3742°F or +3+6°C

Plug - each unit requires a single dedicated power supply; 24 hour power if keeping product in unit overnight

#### Features

- Grab and Go refrigerated lower section
- Non refrigerated upper section
- Lockable Castors
- Sliding rear doors on upper section
- Glass shelf in upper section
- Fully mobile

- Smooth end walls
- Available in Black or Bronze
- No drain required (hot gas evaporation of defrost water)
- Efficient, quiet system

## Isola

## Cold Buffet Style Display





#### At a Glance

Model	Isola 4S/S	Isola 6	Isola 6S/S
Dimensions WxDxH (inches)	59 ¼ x 29 ½ x 45	81 ¼ x 29 ½ x 45 ¼	86 x 29 ½ x 45
Height (inches) top up	59	59	59
Condensing unit size (HP)	1/3	1/3	1/3
Refrigerant	R134	R134	R134
Power supply v/Hz/Ph	120/60/1	120/60/1	120/60/1
Amps	20	20	20
Watts	2000	2000	2000
Temp range	3850°F or +3+10°C	3850°F or +3+10°C	3850°F or +3+10°C

Plug - each unit requires a single dedicated power supply; 24 hour power if keeping product in unit overnight

#### **Features**

- Internal basin in AISI stainless steel
- External in wood or stainless steel
- Gastronorm pans available upon request
- Different configurations available
- Pans available upon request
- Accepts deep or shallow pans

- Static refrigeration system
- Digital control panel
- Electronic lid for ease of loading/serving

23

- Castors supplied with case
- Serving trays optional
- LED lighting optional

## K2T / K2TF

Display Chiller





#### At a Glance

Model	K2T	K2TF
Dimensions WxDxH (inches)	23½ × 24 × 71	23½ × 24 × 71
Shelf dimensions (inches)	16 ½ diameter	17 ½ x 17 ½
Number of shelves	6	5
Condensing unit size (HP)	1/3	1/3
Refrigerant	R134	R134
Power supply v/Hz/Ph	120/60/1	120/60/1
Amps	20	20
Watts	2000	2000
Evaporator fans	1	1
Temp range	3550°F or +4+10°C	3550°F or +4+10°C

Plug - each unit requires a single dedicated power supply; 24 hour power if keeping product in unit overnight

#### Features

- LED lighting
- Anodized gold or silver finish
- Automatic defrost
- Castors supplied with case
- Easy to clean surfaces
- Forced air cooling
- Fully self contained unit

- Glass on four sides
- Heater pan evaporation (no plumbing required)
- Illuminated display
- Rotating glass shelves (K2T) (mirrored bottom shelf)
- Rotation stops when door is opened
- Simple plug in operation

\*K2TF: adjustable wire shelf version of K2T. Shelf size (inches) 17  $\frac{1}{2}$  x 17  $\frac{1}{2}$ 

## K3T

6 Sided Glass Display



#### At a Glance

Model	K3T
Dimensions WxDxH (inches)	31 ¾ x 36 x 69
Shelf diameter (inches)	22
Number of shelves	5
Condensing unit size (HP)	7/8
Refrigerant	R134
Power supply v/Hz/Ph (unit)	120/60/1
Amps	20
Watts	2000
Evaporator fans	1
Temp range	3550°F or +4+10°C

Plug - each unit requires a single dedicated power supply; 24 hour power if keeping product in unit overnight

#### **Features**

- LED lighting
- Anodized gold or silver finish
- Automatic defrost
- Castors supplied with case
- Easy to clean surfaces
- Forced air cooling
- Fully self contained unit
- Glass on six sides (K3T)

- Heater pan evaporation (no plumbing required)
- Illuminated display
- Rotating glass shelves (mirrored bottom shelf)
- Rotation stops when door is opened

25

• Simple plug in operation

27

## G223

## Two Bowl Drink Dispenser



#### At a Glance

Model	G223
Dimensions WxDxH (inches)	13½ x 17 x 25
Bowls	2
Capacity Ltr.	23
Capacity Gallon	6.34
Condensing unit size (HP)	1/10
Refrigerant	R134
Power supply v/Hz/Ph (unit)	120/60/1
Amps	15
Watts	1500
Supporting Base	13h x 14w
Temp Range	3961°F or +4+16°C

Plug - each unit requires a single dedicated power supply; 24 hour power if keeping product in unit overnight.

#### **Features**

- Motorized paddle maintain mixing of product
- Adjustable thermostatic system
- Easily removable for cleaning
- Refrigeration System 120 Volt 60Hz

## H1 Storage Chiller



#### At a Glance

Model	H1
Dimensions WxDxH (inches)	20¾ x 20½ x 32¼
Shelf dimensions (inches)	17 w x 13 d
Deck dimensions (inches)	17 ½ w x 9 d
Condensing unit size (HP)	1/6
Refrigerant	R134
Power supply v/Hz/Ph (unit)	120/60/1
Amps	5
Watts	500
Weighs	73 lbs
Temp Range	3542°F or +2+6°C

Plug - each unit requires a single dedicated power supply; 24 hour power if keeping product in unit overnight.

#### Features

- Small footprint
- Versatile around products
- Easy to use
- Lightweight and easy to handle

29

## Starlet

## Counter top chiller



#### At a Glance

Model	Starlet
Dimensions WxDxH (inches)	24 x 23 x 23
Shelf dimensions (inches)	20 ¾ w x 6 ¾ d
Deck dimensions (inches)	20 ¾ w x 6 ½ d
Condensing unit size (HP)	1/8
Refrigerant	R134
Power supply v/Hz/Ph (unit)	120/60/1
Amps	10
Watts	1000
Deck Fans	Yes
Weighs	85 lbs
Temp Range	3542°F or +2+6°C

Plug - each unit requires a single dedicated power supply; 24 hour power if keeping product in unit overnight.

#### **Features**

- Counter top footprint
- Easy to use
- Lightweight and easy to handle
- Electronic thermostat

## I1 / I3

## Display Ice Tray



## At a Glance

Model	I1	13
Dimensions WxDxH (inches)	40 x 22 x 7	64 x 22 x 7

#### **Features**

- Fully insulated ice trayHigh impact display
- Large capacity
- Easy to clean

info@loweusa.com 770 461 9001 770 461 9001 info@loweusa.com

## Victoria

## Curved Glass Bakery Display





#### At a Glance

Model	V150	V200
Dimensions WxDxH (inches)	56¾ x 36 x 50	74 x 36 x 50
Number of shelves	4	4
Top shelf dimensions (inches)	24 ¼ w x 15 d	32% w x 15 d
Other shelf dimensions (inches)	24 ¼ w x 17 d	32% w x 17 d
Condensing unit size (HP)	1/4	1/3
Refrigerant	R134A	R134A
Power Supply v/Hz/Ph	120/60/1	120/60/1
Amps	20	20
Watts	2000	2000
Temp Range	3350°F or +2+10°C	3350°F or +2+10°C

Plug - each unit requires a single dedicated power supply; 24 hour power if keeping product in unit overnight.

#### **Features**

- Three exhibition levels
- Rear sliding glass doors
- Available in black or stainless finish
- Front access to condensing unit
- Double tempered curved glass
- Castors supplied with case
- Low energy consumption
- Easy to clean
- Automatic defrost cycle
- No drain required

- Stainless steel deck
- Stainless steel front
- Stainless steel shelves
- Static air system
- Wide stainless steel top

## L Harmony

## Bakery Display Cabinet



#### At a Glance

Model	L1H	L3H
Dimensions WxDxH (inches)	37 x 31½ x 54½	52½ x 31¼ x 54½
Number of shelves	3	3
Top shelf (inches)	35½ w x 13 d	51 w x 13 d
Middle shelf (inches)	35½ w x 13½ d	51 w x 13½ d
Lower shelf (inches)	35½ w x 16 d	51 w x 16 d
Condensing unit size (HP)	1/4	1/2
Refrigerant	R404	R404
Power supply v/Hz/Ph	120/60/1	120/60/1
Amps	20	20
Watts	2000	2000
Fan assisted	Yes	Yes
Temp Range	34°42°F or +1°+6°C	34°42°F or +1°+6°C

Plug - each unit requires a single dedicated power supply; 24 hour power if keeping product in unit overnight

#### **Features**

- Anodized finish
- Curved front glass
- Glass ends
- Fixed glass shelves (3)
- Glass all around display
- Stainless steel lower display deck
- Sliding glass doors at rear, full size for access
- European appearance

- Castors supplied with case
- Economical system
- Forced air system- uniform cooling on all levels
- Strong construction
- Efficient, quiet system
- Easy to clean surfaces and lines
- Illuminated display (light above each shelf)

- Fully self contained
- Ozone friendly refrigerant
- Simple plug in operation with simple controls
- Thermostat control
- Operator friendly
- No plumbing required
- Additional colors are available

31

info@loweusa.com 770 461 9001 info@loweusa.com

# Bodega

Wine Display Chiller





#### At a Glance

Model	Bodega	Bodega Mini
Dimensions WxDxH (inches)	23½ x 28 x 67¾	23¾ x 23½ x 34½
Condensing unit size (HP)	1/6	1/6
Refrigerant	R134	R134
Power Supply v/Hz/Ph (unit)	120/60/1	120/60/1
Amps	20	20
Watts	2000	2000
Deck Fans	yes	yes
Temp Range	4160°F or +5+20°C	4160°F or +5+20°C

Plug - each unit requires a single dedicated power supply; 24 hour power if keeping product in unit overnight.

#### Features

#### Bodega

- Dual zone built
- Seamless stainless steel door frame with 3 layer glass door
- Electronic thermostat for accurate temperature control
- Temperature setting memory in case of power off
- Fan circulated cool air for even temperature distribution
- LED lighting
- Easy to clean interior
- Efficient, quiet system
- Fully self contained
- Castors supplied with case

#### Bodega Mini

- Seamless stainless steel door frame with 3 layer glass door
- Electronic thermostat for accurate temperature control
- 6 beech wood shelves with stainless steel trim on each shelf
- Fan circulated cool air for even temperature distribution
- LED lighting
- Easy to clean interior
- Efficient, quiet system
- Fully self contained

## G Series Frozen

#### Freezers





33

#### At a Glance

Model	G1C	G6FC
Dimensions WxDxH (inches)	26 ¾ x 33 ¾ x 81 ½	54 x 33 ¾ x 81 ½
Number of shelves	4	8
Shelf dimensions	21 ½ x 24 ¼	21 ½ x 24 ¼
Number of doors	1	2
Canopy dims (inches)	24 x 6	51 x 6
Condensing unit size (HP)	1/2	1
Refrigerant	R290	R290
Power	120/60/1	120/60/1
Volume Cubic Feet	23.67 Cu. Ft.	48 Cu. Ft.
Watts	2000	2000
Amps	20	20
Fan assisted	Yes	Yes
Temp range	284°F or 020°C	284°F or 020°C

Plug - each unit requires a single dedicated power supply; 24 hour power if keeping product in unit overnight

#### **Features**

- LED lighting
- Fully adjustable shelves
- Frost free
- Triple pane glass doors
- Self closing doors
- Stainless steel bottom

- No plumbing required, evaporator condensing pan included
- Automatic defrost cycle
- Forced air system
- Illuminated display
- Castors supplied with case

## K1T/ K4TF

4-Sided Fixed Shelf Freezer





At a Glance

Model	K1T	K4TF
Dimensions WxDxH (inches)	23½ x 25½ x 71¼	28 x 29½ x 70
Number of shelves	6	5
Shelf type	Fixed	Fixed
Condensing unit size (HP)	2/3	3/4
Refrigerant	R404	R404
Power Supply v/Hz/Ph (unit)	120/60/1	120/60/1
Amps	20	20
Watts	2000	2000
Fixed shelf evaporator	yes	yes
Temp Range	320°F or 018°C	320°F or 018°C

Plug - each unit requires a single dedicated power supply; 24 hour power if keeping product in unit overnight.

#### Features

- Anodized Finish
- Glass on all sides
- All around view of product
- Castors supplied with case
- Economical system
- Fixed evaporator shelves
- Efficient, quiet system
- Digital Thermostat control
- No plumbing required

## K4T

4 Sided Glass Display Freezer



#### At a Glance

Model	K4T
Dimensions WxDxH (inches)	28 × 29½ × 71½
Number of shelves	6
Shelf type	Revolving
Shelf Dimensions	18" Diameter
Condensing unit size (HP)	3/4
Refrigerant	R404
Power Supply v/Hz/Ph (unit)	120/60/1
Amps	20
Watts	2000
Fan assisted	yes
Temp Range	324°F or 020°C

Plug - each unit requires a single dedicated power supply; 24 hour power if keeping product in unit overnight.

#### **Features**

- LED lightingAnodized finish
- Glass on all sides
- All around view of product
- Castors supplied with case
- Economical system
- Rotating shelves
- Mirrored bottom shelf
- Adjustable shelves
- Efficient, quiet system
- Forced air systemDigital thermostat controlNo plumbing requiredGold finish available

35

## E1/E2

## Display Freezer



#### At a Glance

Model	E1	E2
Dimensions WxDxH (inches)	60 x 35½ x 40	88 x 35½ x 40
Condensing unit size (HP)	1/2	1/2
Refrigerant	R404	R404
Power Supply v/Hz/Ph	120/60/1	120/60/1
Amps	20	20
Watts	2000	2000
Static Refrigeration	yes	yes
Temp Range	328°F or 022°C	328°F or 022°C

Plug - each unit requires a single dedicated power supply; 24 hour power if keeping product in unit overnight.

#### Features

- Curved glass front cabinets allow for more product visibility
- 2 sliding glass lids
- Easy access for loading, setting of display and cleaning
- Suitable for all frozen products
- Efficient, quiet system
- Easy to clean surfaces and attractive lines

- Fully self contained unit
- Ozone friendly refrigerant
- Simple plug in operation with simple controls
- Castors supplied with case

## **E**3

Wall Site Display Freezer with Side Visibility



#### At a Glance

Model	E3
Dimensions WxDxH (inches)	77 x 34 x 37
Condensing unit size (HP)	1/2
Refrigerant	R404
Power Supply v/Hz/Ph	120/60/1
Amps	20
Watts	2000
Static Refrigeration	yes
Temp Range	328°F or 022°C

Plug - each unit requires a single dedicated power supply; 24 hour power if keeping product in unit overnight.

#### **Features**

- Curved glass front cabinets allow for more product visibility
- 2 sliding glass lids
- Easy access for loading, setting of display and cleaning
- Suitable for all frozen products
- Efficient, quiet system
- Easy to clean surfaces and attractive lines

- Fully self contained unit
- Ozone friendly refrigerant
- Simple plug in operation with simple controls

37

• Castors supplied with case

## E4

## Wall Site Display Freezer



#### At a Glance

Model	E4
Dimensions WxDxH (inches)	77 x 34 x 39
Condensing unit size (HP)	1/2
Refrigerant	R404
Power Supply v/Hz/Ph	120/60/1
Amps	20
Watts	2000
Static Refrigeration	yes
Temp Range	328°F or 022°C

Plug - each unit requires a single dedicated power supply; 24 hour power if keeping product in unit overnight.

#### Features

- Glass front cabinets allow for more product visibility
- 2 sliding glass lids
- Easy access for loading, setting of display and cleaning
  Suitable for all frozen products
- Efficient, quiet system
- Easy to clean surfaces and attractive lines

- Fully self contained unit
- Ozone friendly refrigerant
- Simple plug in operation with simple controls
- Castors supplied with case

## D1C

## Sliding Glass Display Freezer



#### At a Glance

Model	D1C
Dimensions WxDxH (inches)	58 x 30 x 34
Condensing unit size (HP)	1/2
Refrigerant	R134A
Power Supply v/Hz/Ph	120/60/1
Amps	20
Watts	2000
Static Refrigeration	yes
Temp Range	504°F

Plug - each unit requires a single dedicated power supply; 24 hour power if keeping product in unit overnight.

#### **Features**

- 5 baskets standard2 sliding glass lids
- LED lighting
- Easy access for loading, setting of display and cleaning
  Suitable for all frozen products

- Efficient, quiet system Easy to clean surfaces and attractive lines

39

- Fully self contained unit
- Simple plug in operation with simple controls
- Castors supplied with case

41

#### Freezer



#### At a Glance

Model	F2
Dimensions WxDxH (inches)	47½ x 24¾ x 34¼
Inside dimensions WxDxH (inches)	42 x 20 x 25
Storage capacity (cubic feet)	12 ¼
Condensing unit size (HP)	3/4
Refrigerant	R404
Power supply v/Hz/Ph	120/60/1
Amps	20
Watts	2000
Deck fans	n/a
Temp range	324°F or 020°C

Plug - each unit requires a single dedicated power supply; 24 hour power if keeping product in unit overnight.

#### Features

- 2 sliding glass lidsEasy access for loading, setting of display and cleaning
- Excellent vision through top glass
- White interior and exterior
- Suitable for all frozen products
- Efficient, quiet system
- Easy to clean surfaces and attractive lines
- Fully self contained unit
- Ozone friendly refrigerant
- Simple plug in operation with simple controls
- Manual defrost and drain
- One standard basket included
- Impact resistant finish
- Castors supplied with case

## Kubo 500F

## Display Freezer



#### At a Glance

(0.00.54
60 x 28 x 54
8
23 ½ w x 15 ¾ d
11/8
R404
120/60/1
20
2000
Yes
320°F or 018°C

Plug - each unit requires a single dedicated power supply; 24 hour power if keeping product in unit overnight.

#### **Features**

- Adjustable wire shelves
- Hinged doors
- Vertical lights
- Castors supplied with case
- 360° visibility

- Easy to clean
- Automatic defrost
- No drain required
- Stainless steel front

## B2F

## Display Freezer



#### At a Glance

Model	B2F
Dimensions WxDxH (inches)	73½ x 43 x 51½
Condensing unit size (HP)	1
Refrigerant	R404
Power supply v/Hz/Ph	120/60/1
Amps	20
Watts	2000
Deck fans	Yes
Temp range	320°F or 018°C

Plug - each unit requires a single dedicated power supply; 24 hour power if keeping product in unit overnight.

#### Features

- Top hinged glass, hydraulic arm supportEasy access for loading, setting of
- display and cleaning
- Euro style front and side glass
- Stainless steel interior
- Rear access to the display for the server
- Preparation counter built in

- Easy to clean surfaces and attractive lines
- Castors supplied with case
- Fully self contained unit
- Simple plug in operation with simple controls
- Impact resistant finish
- ABS foamed end walls

# DC8

#### Freezer



#### At a Glance

Model	DC8	
IVIOGEI		
Dimensions WxDxH (inches)	47¾ x 27¾ x 50	
Condensing unit size (HP)	1/2	
Refrigerant	R134A	
Rear door	13¼" h x 16¼" w	
Power supply v/Hz/Ph	120/60/1	
Amps	20	
Watts	2000	
Deck fans	Yes	
Temp range	55°F or -1521°C	

Plug - each unit requires a single dedicated power supply; 24 hour power if keeping product in unit overnight.

- Attractive, contemporary design
- 24 gauge painted textured interior and exterior
- Stainless steel serving deck, top and attached superstructure
- Independent on/off compressor and light switch
- Brilliant, interior fluorescent lighting
- Tempered plate glass viewing window
- Holds 9 ½ diameter, 3 gallon cans

- Top and side lid wiper gaskets
- 9 ft power cord
- 8 dipping wells
- Rear frozen storage
- Heavy-duty epoxy-coated wire can support racks

43

 Hinged, high-tensile, transparent acrylic dipping compartment lids with full length handle

## G12

## Gelato Case



#### At a Glance

Model	G12
Dimensions WxDxH (inches)	48¼ x 47 x 54½
Condensing unit size (HP)	3/4
Refrigerant	R404
Power supply v/Hz/Ph	220v single phase
Amps	30
Watts	3000
Deck fans	Yes
Temp range	-1010°F

Plug - each unit requires a single dedicated power supply; 24 hour power if keeping product in unit overnight.

#### Features

- Modern design high visibility
- Silver color
- Top hinged glass with hydraulic arm support easy loading
- Stainless steel bins
- Stainless steel front
- LED illuminated front

- Rear night blind
- 12 liter pans
- Auto defrost
- Forced air

## 200GBT

## Counter Top Display Freezer



#### At a Glance

Model	200GBT
Dimensions WxDxH (inches)	47½ x 19½ x 28
Condensing unit size (HP)	⅓
Refrigerant	R404
Power supply v/Hz/Ph	120/60/1
Amps	20
Watts	2000
Fan assisted	no
Temp range	320°F or 018°C
Fixed shelf evaporator	yes

Plug - each unit requires a single dedicated power supply; 24 hour power if keeping product in unit overnight.

- Gold or silver anodized finish
- Glass walls
- Static evaporator system
- Rapid pull down time
- Strong construction
- Efficient, quiet system
- Easy to clean surface and lines
- Illuminated display

- Fully self contained unit
- Ozone friendly refrigerant
- Simple plug in operation with simple controls
- Operator friendly
- Thermostat control
- Fixed shelves are 7 ¼ inches apart

47

## Storage Freezer



## At a Glance

Model	H2
Dimensions WxDxH (inches)	19½ x 21½ x 32¾
Bowl capacity in liters	n/a
Bowl capacity in gallons	n/a
Condensing unit size (HP)	1/4
Refrigerant	R134
Power supply v/Hz/Ph	120/60/1
Amps	20
Watts	2000
Temp range	320°F or 018°C

Plug - each unit requires a single dedicated power supply; 24 hour power if keeping product in unit overnight.

#### **Features**

- Efficient, quiet system
- Perfect for under counter use

## H4IB

## Storage Freezer



#### At a Glance

Model	H4IB	
Dimensions WxDxH (inches)	23½ x 20¼ x 26½	
Condensing unit size (HP)	1/2	
Refrigerant	R134	
Power supply v/Hz/Ph	120/60/1	
Amps	20	
Watts	2000	
Fan assisted	Yes	
Temp range	320°F or 018°C	
Fixed shelf evaporator	No	

Plug - each unit requires a single dedicated power supply; 24 hour power if keeping product in unit overnight.

#### Features

- Adjustable shelvesGlass display
- Counter top unit
- Efficient, quiet system

## Penguin

Single/Double Bowl Frozen Drink Display





#### At a Glance

Model	Penguin 1	Penguin 2
Dimensions WxDxH (inches)	7 ¾ x 17 x 34¼	15⅓ x 17 x 34¼
Bowl capacity in liters	12	12
Bowl capacity in gallons	3.17	3.17
Condensing unit size (HP)	1/4	1/2
Refrigerant	R134	R134
Power supply v/Hz/Ph	120/60/1	120/60/1
Amps	20	20
Watts	2000	2000
Temp range	frozen drinks	frozen drinks

Plug - each unit requires a single dedicated power supply; 24 hour power if keeping product in unit overnight.

#### Features

- One or two bowl frozen drink display
- Full access to all the components for quick and easy maintenance
- Simple bowl removal for easy cleaning
- One compressor for each bowl
- Manual control of the thickness of the drink
- Quick product preparation
- Internal illumination system

## B<sub>1</sub>H

## Euro Hot Curved Glass Display



#### At a Glance

Model	B1H
Dimensions WxDxH (inches)	51 x 43 x 51½
Power supply v/Hz/Ph	220/60/1
Amps	30
Watts	3000
Water Temperature Range	167176°F or 7580°C
Deck Temperature	146°F or 63°C

Plug - each unit requires a single dedicated power supply.

#### **Features**

- Top hinged glass, hydraulic arm support
  Easy access for loading, setting of display and cleaning
  Euro style front and side glass
  Illuminated stainless steel, perforated display deck
  Rear access to the display for the server

- Preparation counter built in
- Automatic 'low water level' power cut-off
- Easy to clean surfaces and attractive lines
- Castors supplied with case
- Fully self contained unit
- Rheostat control for heat/light

- Simple plug in operation with simple controls
- Adjustable water temperature control
  Water inlet (½ inch) and drain fitting (1 ½ inch)
  Impact resistant finish
- Stainless steel deck
- ABS foamed end walls

49

- Divider bars for Gastronorm pans available
  Heating area can be configured several ways using divider bars
- Heating area dimensions: 42 x 25 ½ (inches)
- Gastronorm pans available upon request

## Isola 4H

## Bain Marie Buffet Style Display



#### At a Glance

Model	Isola 4H	Isola 4HS/S
Dimensions WxDxH (inches)	56 x 29½ x 45 ¼	59 ¼ x 29 ½ x 45
Height (inches) top up	59	59
Power supply v/Hz/Ph	120/60/1	120/60/1
Amps	30	30
Watts	3000	3000
Temp range	100194°F or 3890°C	100194°F or 3890°C

Plug - each unit requires a single dedicated power supply.

#### Features

- Electrically raised canopy
- Castors supplied with case
- Divider bars included
- Stainless steel option available
- Adjustable water temperature control
- Fitted drain
- Heat lamps for additional heating
- 'Low water level' alarm

- Serving trays optional
- Digital control panel
- Pans available upon request
- Internal basin in AISI stainless steel
- Accepts deep or shallow pans
- Different configurations available
- Gastronorm pans available upon request

## **MCT**

## 4 Burner







51

#### At a Glance

Model	MCT	MCTM
Dimensions WxDxH (inches)	60 x 30 x 38½	60 x 30 x 90½
Power supply v/Hz/Ph	220/60/1	220/60/1
Amps	30	30
Watts	3000	3000

Plug - each unit requires a single dedicated power supply.

#### **Features**

- Stainless steel table with electric 4 burner ceramic cook top
  • Locking castors included

- Under cabinet storage shelfOptional attached mirror for high visibility

53

## CO25

#### Convection Oven



#### At a Glance

Model	CO25	
Dimensions WxDxH (inches)	28½ x 28 x 53¾	
Inside dimensions WxDxH (inches)	18½ x 14½ x 10¾	
Power supply v/Hz/Ph	120/60/1	
Amps	20	
Watts	2000	
Temperature Range	120400°F or +49+249°C	

Plug - each unit requires a single dedicated power supply.

#### Features

- Convection oven with two adjustable shelves
  Holds ½ size tray: 18 x 14 ½ (inches) not included
  Trays for oven available upon request
  Oven is attached to rolling stand

- Oven available without stand
- Rolling stand has six shelves for sheet pans
- Sheet pans for stand available upon request
- Manual 60 minute timer

## 200 Hot

## Counter Top Hot Self-Service Display



#### At a Glance

Model	200 Hot
Dimensions WxDxH (inches)	35½ x 21 x 28
Power supply v/Hz/Ph	120/60/1
Amps	15
Watts	1500
Temperature Range	95160°F or 3571°C

Plug - each unit requires a single dedicated power supply.

#### **Features**

- Warming lamps above each shelf
- Sturdy construction designed for easy access of product
- Self serve open access

# MW

#### Microwave



## At a Glance

Model	MW
Dimensions WxDxH (inches)	24 x 18 x 14
Power supply v/Hz/Ph	120/60/1
Amps	10
Watts	1000

Plug - each unit requires a single dedicated power supply.

## DW

## Dual lamp display warmer



#### At a Glance

Model	DW
Dimensions WxDxH (inches)	13 x 19 x 24 <sup>1</sup> / <sub>4</sub>
Power supply v/Hz/Ph	120/60/1
Amps	20
Watts	2000

Plug - each unit requires a single dedicated power supply.

#### **Features**

- Holds a 12 x 20 (inches) PanPan not included

57

## DDR

## Stainless Steel Dual Basket ProFry



#### At a Glance

Model	DDR	
Dimensions (HxWxD) inch	11 x 15 x 16	
Capacity (Volume)	12 cups	
Wattage output	1800-watt	
Basket	2	
Power	120V/60Hz/1Ph 1800 Watts	

#### Features

Professional-style deep fryer with dual baskets.

- Holds up to 12 pounds
- The material the unit is made out of is aluminum and stainless steel
- The unit can be used to boil, steam, or fry food
- Adjustable thermostat and temperature control

## Top2 Dual burner cook top



#### At a Glance

Model	DW
Dimensions WxDxH (inches)	22½ x 14 x 3
Power supply v/Hz/Ph	120/60/1
Amps	20
Watts	2000

Plug - each unit requires a single dedicated power supply.

#### Features

- 2 electric burnersCompact and lightweight

## MS12

Electric Meat Slicer 12" Cutting Wheel



#### At a Glance

Model	MS12
Dimensions WxDxH (inches)	23 x 18 x 16
Power supply v/Hz/Ph	120/60/1
Amps	15
Watts	1500

Plug - each unit requires a single dedicated power supply.

#### **Features**

- Easy operation
- Slice precision
- Built-in safety features

# 200 Dry

Self-Serve Counter Top Display



#### At a Glance

Model	200 Dry
Dimensions WxDxH (inches)	35¼ x 21 x 28
Power supply v/Hz/Ph	120/60/1
Amps	5
Watts	500

Plug - each unit requires a single dedicated power supply.

#### **Features**

- Gold or silver anodized finish
- Easy to clean surfaces and lines
- Glass walls
- Multi purpose
- Illuminated display

- Smooth finish
- Rounded corners
- Strong construction
- Simple plug In operation with simple controls

59

info@loweusa.com 770 461 9001 info@loweusa.com

## **MSU**

Mobile Sink Unit For Hands and Utensils Only



#### At a Glance

Model	MSU
Dimensions WxDxH (inches)	41 x 32½ x 45½
Power supply v/Hz/Ph	120/60/1
Amps	15
Watts	1500
Fresh water capacity	2 x 5 gallon or 18.92 liters
Waste tank capacity	2 x 7 gallon or 26.49 liters

Plug - each unit requires a single dedicated power supply.

#### Features

- Hand sink cart with 2-compartment sink
- Two 5 gallon water tanksTwo 7 gallon waste water tanks
- 2½ gallon hot water heater

- Soap dispenser and paper towel holder includedDurable polyethylene construction
- Castors supplied with case

## **HWS**

Two Person Accessible Hand Washing Station



#### At a Glance

Model	HWS
Dimensions WxDxH (inches)	26½ x 21½ x 61
Fresh water capacity	22 gallon or 83.28 liters
Waste tank capacity	24 gallon or 90.85 liters

#### **Features**

- 1,408 single uses (22-gallon fresh water capacity; 24-gallon gray water capacity)
- Two 30-ounce soap dispensers and four 250-sheet built-in paper towel dispensers
- Fits inside most portable restrooms for easy transport to job sites
- Built-in lift handles provide added mobility for positioning once on-site

61

# Ready Built Cold Rooms









#### At a Glance

Model	Cold Room	
External Width (inches)	94 ¼	
External Length (inches)	1173/8	
External Height (inches)	93	
Power Supply v/Hz/Ph	220/60/1	
Amps	30	

#### Features

- "All-Weather" exterior
- Internal light
- Internal "glow in the dark" safety handle
- Easily made mobile
- Refrigerator & freezer temps available
- NSF approved "3-tier" racking included
- Secure, simple temperature control
- Non-slip floor

- Ramp included
- Fork lift friendly
- Lockable door self closing
- Strong hinge system
- External gauge displaying box temperature
  Quiet operation of ETL approved condensing unit
- Health and safety code compliant
- Simply hardwire to your generator or existing power

## Modular walk-in cold and freezer rooms




8ft by 8ft Modular Walk-in Cold Room. (smallest size available) Length can be increased in 2ft increments. Width can be increased in 8ft increments with interior walls.

- Quickly built on-site
- Dual temperature
- Indoor and outdoor use
- Pallet size doors available.

From the world's largest sporting events to state fairs, festivals, care centers, emergency relief, construction renovation, and so much more, LOWE Cold Rooms provide the perfect refrigerated storage solution. Mobile & remote, climate controlled modular refrigeration / freezer cold rooms engineered for quiet efficiency even in the most challenging environments.













63



# We Are Lowe.

# **ORDER FORM**

#### Remit to:

Lowe Rental, Inc. 7405 Graham Rd. Suite B Fairburn, GA 30213, USA

Tel: (770) 461-9001

Fax: (770) 461-8020

Email: info@LoweUSA.com



www.lowerental.com/us

NOTE: 8% Damage Waiver Applied to ALL Orders.

\*No refunds for cancellation after closing date.

Payment is required prior to closing date. Equipment will not be installed unless payment has been received. Additional 10% will be applied to all orders received after the closing date.

Placing order by closing date does not guarantee availability.

## 2023 Global Produce & Floral Show

October 19 - 21, 2023, Convention Center: Anaheim Convention Center, 800 W Katella Ave. Anaheim, CA 92802



#### Order Closing Date:

October 5th, 2023

NAME OF EXHIBITOR		BOOTH #		
ADDRESS				
CITY	STATE	ZIP	COUNTRY	
CITI	JIAIL	ZII	COUNTRY	
PHONE #		FAX #		
ORDER CONTACT NAME		EMAIL ADDRESS	5	
SPECIAL REQUEST:				

Product insurance is the responsibility of the exhibitor. Charges include delivery, installation, collection and maintenance during the exposition. All equipment will delivered no later than the day before the exposition begins.







# 2023 Global Produce & Floral Show

October 19 - 21, 2023, Convention Center: Anaheim Convention Center, 800 W Katella Ave. Anaheim, CA 92802

Order Closing Date: October 5th, 2023



MODEL	SIZE & DESCRIPTION	QTY	RENTAL \$	TOTAL \$
	REFRIGERATED			
B CORNER	90 Degree Corner Euro Deli Display		1850	
B1	4.3 ft. Euro Deli Curved Glass Display With Refrigerated Under Storage		1850	
B2	6.4 ft. Euro Deli Curved Glass Display With Refrigerated Under Storage		2050	
В3	8.41 ft. Euro Deli Curved Glass Display With Refrigerated Under Storage		2350	
B1 L/G	4.3 ft. Euro Deli Self-Service Display With Refrigerated Under Storage		1850	
B2 L/G	6.4 ft. Euro Deli Self-Service Display With Refrigerated Under Storage		2050	
B3 L/G	8.41 ft.Euro Deli Self-Service Display With Refrigerated Under Storage		2350	
BOD1	23" Glass Door Wine Display - Holds 96 Size 75 Bottles		1260	
BOD MINI	Glass Door Wine Display		600	
C1	3.5ft Euro Merchandiser 4 Shelf Display (extra shelves \$20each /Qty)		1750	
C2	4ft Euro Merchandiser 4 Shelf Display (extra shelves \$25each /Qty)		1850	
C3	6ft Euro Merchandiser 4 Shelf Display (extra shelves \$30each /Qty)		2050	
F2 CHILLER	64" Sliding Lid Refrigerator		700	
G5	36" Sliding Glass Door Refrigerator		1575	
G4C	30" Single Glass Door Refrigerator		900	
G6C	54" Double Glass Door Refrigerator		1575	
G223	2 Bowl Drink Dispenser (23 Liters / 6.3 Gallons Total Capacity)		600	
GENOVA 1	42" Refrigerated Open Front Merchandiser		1750	
GENOVA 1	54" Refrigerated Open Front Merchandiser		1850	
H1	4 cu-ft Storage Refrigerator		250	
ISOLA 4	56" Cold Buffet Style Display (Stainless Steel Available Upon Request)		1650	
ISOLA 6	81" Cold Buffet Style Display (Stainless Steel Available Upon Request)		1850	
JINNY 104	3ft Slim-Line Deli Curved Glass Display With Refrigerated Under Storage		1575	
JINNY 150			1800	
JINNY 250	5ft Slim-Line Deli Curved Glass Display With Refrigerated Under Storage		2300	
K2T	8ft Slim-Line Deli Curved Glass Display With Refrigerated Under Storage		1700	
K2TF	4 Sided Glass Display With 16.5" Rotating Shelves		1700	
K3T	4 Sided Glass Display With Wire Shelves			
	6 Sided Glass Display With 22" Rotating Shelves		1750	
KUBO 500R	60" Double Glass Door Display Refrigerator		1750	
L1HARMONY	37" Euro Bakery Display With 3 Fixed Shelves & Lighting On Each Shelf		1650	
L3HARMONY	52.5" Euro Bakery Display With 3 Fixed Shelves & Lighting On Each Shelf		1850	
MANDY 100	40" Open Front Merchandiser 3 Adjustable Shelf Display		1575	
MEMPHIS 90	36" Dual Temperature Zone Merchandiser Display		1650	
MEMPHIS 120	48" Dual Temperature Zone Merchandiser Display		1750	
OASIS 1	43" Square Island Display With Wood Finish & Suitable For Ice		1750	
OASIS 2	55" Square Island Display With Wood Finish & Suitable For Ice		1950	
P360	55" Grab & Go Island Display		1850	
PREP 1	41.5" Stainless Steel Refrigerated Prep Counter		900	
PREP 2	67.5" Stainless Steel Refrigerated Prep Counter		1325	
SARA	4ft Open Front Merchandiser 3 Adjustable Shelf Display		1700	
STARLET	24" Counter Top Refrigerator		450	
Euro Madera	51" Open Front Merchandiser		1850	
V-150	56" Curved Glass Bakery Display With Adjustable Shelves		1500	
V-200	74" Curved Glass Bakery Display With Adjustable Shelves		1950	

Office Use Only	IC	BB	O#	PAGE 1 SUBTOTAL	



# 2023 Global Produce & Floral Show

October 19 - 21, 2023, Convention Center: Anaheim Convention Center, 800 W Katella Ave. Anaheim, CA 92802

Order Closing Date: October 5th, 2023



MODEL	SIZE & DESCRIPTION	QTY	RENTAL \$	TOTAL \$
	нот			
200H	35.5" Counter Top Hot Self-Service Display		630	
B1H	4ft Euro Hot Curved Glass Display With Steam Deck(Bars/Pans by Request)		1850	
CO25	Convection Oven With Stand - Fits 1/2 Size Trays		700	
DW	13" 2 Lamp Display Warmer (Pan by Request)		125	
ISOLA 4H	56" Hot Bain Marie Buffet Style Display		1850	
MCT	60" Mobile 4 Burner Cook Top		800	
МСТ-М	60" Mobile 4 Burner Cook Top With Display Mirror		825	
MW	Microwave		250	
TOP2	23" Counter Top Dual Burner Cook Top		150	
XS Oven	Self Cooking Center		2000	
DDR	Deep Fryer		300	
	FROZEN	·		
200GBT	48" Counter Top Display Freezer		650	
B2F	6ft Euro Curved Glass Display Freezer		2050	
D1C	58" Wall Site Display Freezer With 5 Baskets		1500	
DC8	8 Well Ice Cream Dipping Cabinet		1575	
E1	5ft Wall Site Display Freezer		1700	
E2	7ft Wall Site Display Freezer		1900	
E3	6ft Wall Site Display Freezer with Side Visibility		1900	
E4	6ft Wall Site Display Freezer		1900	
F2	47" Sliding Glass Top Freezer With 1 Basket		700	
G1C	30" Single Glass Door Freezer		1325	
G6FC	54" Double Glass Door Freezer		1750	
G12	54" Gelato Ice Cream Cabinet		2050	
H2	4 cu-ft Storage Freezer		300	
H4IB	24" Counter Top Display Freezer		500	
K1T	24" 4 Sided Glass Display Freezer With Fixed Shelves		1700	
K4T	27.5" 4 Sided Glass Display Freezer With 18" Rotating Shelves		1700	
K4TF	27.5" 4 Sided Glass Display Freezer With Fixed Shelves		1700	
KUBO 500F	60" Double Glass Door Display Freezer		1900	
PENGUIN 1	Single Bowl Frozen Drink Display		450	
PENGUIN 2	Double Bowl Frozen Drink Display		600	
	DRY			
200DRY	35" Counter Top Dry Display		450	
HWS	2 Person Hand Washing Station		450	
11	40" Insulated Ice Tray With Drain Plug		275	
13	64" Insulated Ice Tray With Drain Plug		300	
MS12	23" Electric Meat Slicer		525	
MSU	39.5" Mobile Hand Washing Sink		525	


DACE A CLIDEOTAL	
PAGE 2 SUBTOTAL	
I AGE 2 JODI O IAE	



# 2023 Global Produce & Floral Show

October 19 - 21, 2023, Convention Center: Anaheim Convention Center, 800 W Katella Ave. Anaheim, CA 92802

Order Closing Date: October 5th, 2023



#### **EQUIPMENT ACCESSORIES**

COMPANY NAME BOOTH # SHOW NAME:

#### **Optional Accessories**

DESCRIPTION	COST	QTY
Mandy Peg Bar	\$15.00	
Mandy Pegs	\$1.00	
Mandy Shelf Circle:Top/Middle/Bottom	\$15.00	
Sara Peg Bar	\$25.00	
Sara Pegs	\$1.00	
Sara Shelf Circle:Top/Middle/Bottom	\$25.00	
C1 Peg bar	\$20.00	
C2 Peg Bar	\$25.00	
C3 Peg Bar	\$30.00	
C Pegs	\$1.00	
C1 Shelf	\$20.00	
C2 Shelf	\$25.00	
C3 Shelf	\$30.00	
Gen 1 Peg Bar	\$20.00	
Gen 2 Peg Bar	\$25.00	
Gen Pegs	\$1.00	
Gen 1 Shelf	\$20.00	
Gen 2 Shelf	\$25.00	
CO25 Sheet Pans (For stand)	\$20.00	
CO25 Trays	\$15.00	
Isola or B1H 1/4 Size Gastronorm Pan	\$20.00	
Isola or B1H 1/3 Size Gastronorm Pan	\$25.00	
Isola or B1H 1/2 Size Gastronorm Pan	\$30.00	
Isola or B1H Full Size Gastronorm Pan	\$60.00	
Euro Madiera Shelf Circle: Top/Middle/Bottom	\$25.00	
Euro Madiera Peg Bar	\$25.00	
Euro Madiera Pegs	\$1.00	
G4C Extra Shelf	\$25.00	
G6C Extra Shelf	\$25.00	
G1C Extra Shelf	\$25.00	
G6FC Extra Shelf	\$25.00	

#### **Optional Canopy Graphics**

DESCRIPTION	COST	QTY
G4C Canopy Graphics	\$75.00	
G1C Canopy Graphics	\$75.00	
G6C Canopy Graphics	\$100.00	
G6FC Canopy Graphics	\$100.00	

# Optional Accessories at no Extra Charge

DESCRIPTION	QTY
B1 Ice Insert	
B2 Ice Insert	
B3 Ice Insert	
B Corner Ice Insert	
Jinny 104 Ice Insert	
Jinny 150 Ice Insert	
Jinny 250 Ice Insert	
P-360 Ice Insert	
C1 Product Stoppers	
C2 Product Stoppers	
C3 Product Stoppers	
Gen 1 Product Stoppers	
Gen 2 Product Stoppers	
Sara Product Stoppers	
DW Pan	

#### **Total Cost of Accessories:**

\$					
----	--	--	--	--	--

**Please Note:** Supply of the above equipment cannot take place without this form being completed and returned to Lowe Rental Inc.

# LoweHub Order Form

LOVE
WORLDWIDE RENTAL SPECIALISTS

An all-in-one welcome desk, offering increased security, chilled refreshments for hospitality, multiple charging ports and an interchangeable branding site







Feature	Name	Specifications	Features
	Branding site	(HxW) 33.22 x 17.87 in	A poster site that is interchangable, using magents to fix the poster firmly to the LoweHub and a plastic sheet to protect the artwork. **Printing not provided**
	x4 Charging ports	x2 13amp plugs & x2 USB sockets	Universal charging ports, suitable to charge 4 devices at once and located out of sight behind roller door for enhanced security.
	Fridge	19.68″x15.82″x16.77″ in 20 amps 120 volts 2000 watts	Compact storage refrigerator with sleek design.
	Safe	7.87 x 16.92 x 14.56 in	ElSafe Elite Electronic Safe. Accommodates up to 15" laptop
	Ambient space	4.33 x 10.82 x 14.17 in	Area to store laptops and mobile devices while charging. Also perfect for keeping stationary and other items tidy and out of sight.

#### Order a LoweHub™


	CODE	DESCRIPTION	\$	QTY	TOTAL
Lo	weHub™	Multi-functional welcome desk unit	295		



# The Easy Option

All New. Online Ordering.

exhibitions.lowerental.com





#### **Browse Online**

Select & purchase your equipment.



#### **Secure Payment**

Instant online checkout.



#### **User Friendly**

Pay with your mobile, tablet, or desktop.



#### **Re-Order Ready**

View and repeat your saved previous orders.

	SIGNATURE	GRAND TOTAL US \$			
& CONDITIONS, AVA	LABLE FROM T	RENTAL TAX 7.75%			
		 	OF OUR RENTAL TERMS	TOTAL	
				Damage Waiver 8%	
				EQUIPMENT TOTAL	
NAME ON CARD			SECURITY CODE	LoweHub Total	
				Total Cost of Accessories	
CREDIT CARD #			EXP. DATE	PAGE 3 SUBTOTAL	
PAYMENT TYPE:   CHEC	CK 🗆 BANK WIF	DINER'S CLUB □AMEX	PAGE 2 SUBTOTAL		